1.4 Feedback System

1.4.1	Institution obtains feedback on the syllabus and its transaction at the							
1.4.1	institution from the following stakeholders							
	•							
	1) Students 2)Teachers 3)Employers 4)Alumni							
	Options : A. All of the above							
	B. Any 3 of the aboveC. Any 2 of the above							
	D. Any 1 of the above							
	E. None of the above							
	Response : A							
	A sample copy of online feedback collected from Students, Teachers,							
	Employers and Alumni of arts, Commerce and Science stream for the							
	academic year 2020-21.							
1.4.2	Feedback process of the Institution may be classified as follows							
	Options:							
	A. Feedback collected, analyzed and action taken and feedback							
	available on <i>website</i> .							
	B. Feedback collected, analyzed and action has been taken							
	C. Feedback collected							
	D. Feedback not collected							
	Response : A							

Feedback on Curriculum Collected from Different Stakeholders

Students Feedback Analysis Report 2020-21



We have collected online feedback from UG and PG classes including Arts, Commerce and Science students. Feedback from 315 was collected for their views towards syllabus and its transactions. In this feedback form total special six parameters were used for the purpose. The feedback forms were collected from students on several aspects of curriculum and its learning related issues in terms of quality, competence, skills etc.

Question No.	Curriculum Evaluation Points	Response in %		
		Yes/ Easy	No/ Hard	
1	HOW DID YOU FIND THE CURRICULUM?	78.4	21.6	
2	WERE INSTRUCTIONS EASY TO FOLLOW?	94.3	5.7	
3	WERE READING MATERIALS AND REFERENCES REGARDING CURRICULUM /SUBJECTS EASILY FOUND?	85.7	14.3	
4	WERE THE SUBJECTS RELEVANT TO YOUR JOB AND YOUR FUTURE ASPIRATIONS?	90.8	9.2	
5	WERE THE SUBJECTS APPLICABLE IN YOUR PRACTICAL / DAILY LIFE?	93.7	5.3	
6	DID THE SUBJECTS / COURSE HELP IN DEVELOPING YOUR PERSONALITY?	92.1	7.9	

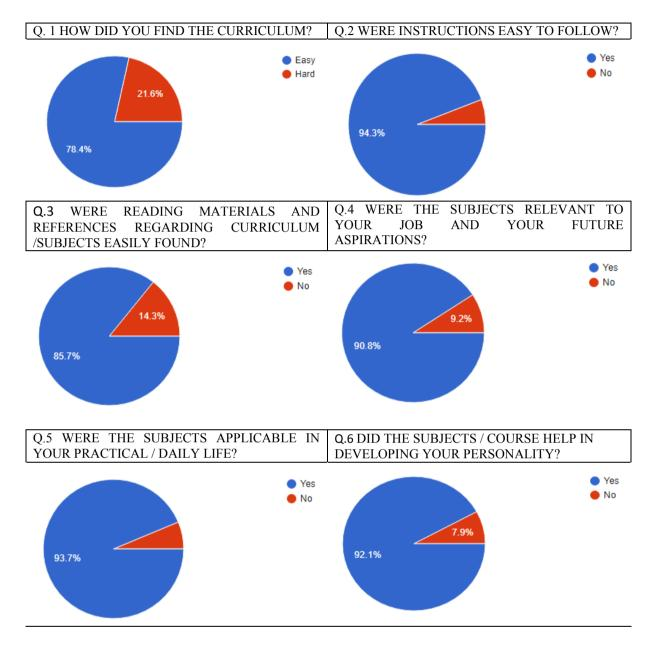
Action Taken

The feedback analysis clearly indicates that maximum students satisfied with programme outcomes, teaching-learning process, reading materials and references, subject relevant to job, developing personalityetc. offered by the Institution. More explorer though E-content, knowledge session and interaction with industry experts. As many faculties are members of

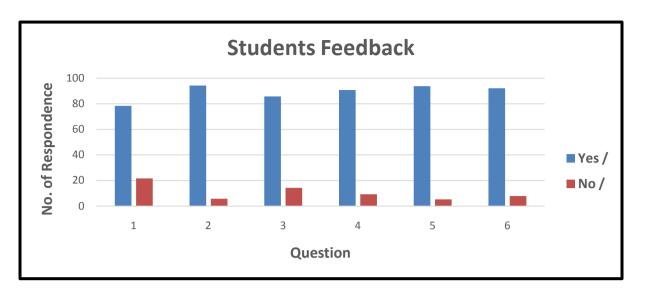


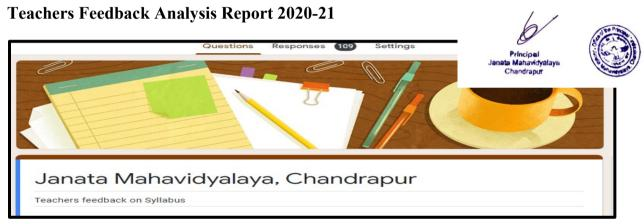


board of studies and represent their views in the university, this feedback is informally conveyed to the board of studies for its incorporation and action taken.





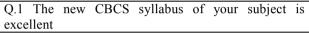




The teacher's feedback is valuable for improvement in facilities and employability of students. The feedback forms were collected from teachers on several issues like suitability the course, outcomes of the curriculum, relationship with course contents and corresponding reference material, availability of reference materials in terms with curriculum, evaluation methods and curriculum delivery, etc. Feedback from 32 teachers were collected for their views towards syllabus and its transactions. Total 08 parameters were used for the purpose.

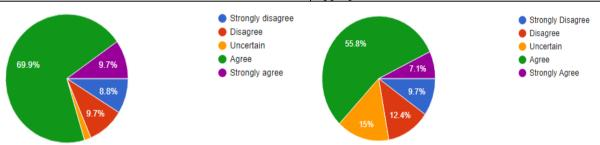
Question No.	Curriculum Evaluation Points	Response in %						
		Strongly Agree	Agree	Uncertain	Disagree	Strongly Disagree		
1	The new CBCS syllabus of your subject is excellent	10.1	68.8	1.8	10.1	9.2		
2	The allocation of the credits to the course is appropriate	7.3	54.1	15.6	12.8	10.1		
3	The depth of the course content is adequate to have significant learning outcomes	7.3	55	16.5	10.1	11.00		
4	Syllabus is sufficient to bridge the gap between	14.7	53.2	14.7	10.1	7.3		

	industry/current global scenarios and academics					
5	The timely coverage of the syllabus is possible in the mentioned number of hours	10.1	47.7	11.9	21.1	9.2
6	The units/sections in the syllabus are properly sequenced	18.3	51.4	11.9	10.1	8.3
7	The recommended textbooks are adequate and map onto the syllabus	13.8	56.9	11.9	13.8	3.7
8	Sufficient reference material and books are available for the topics in the syllabus	11.9	62.4	9.2	6.4	10.1

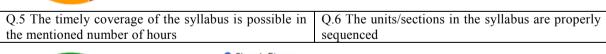


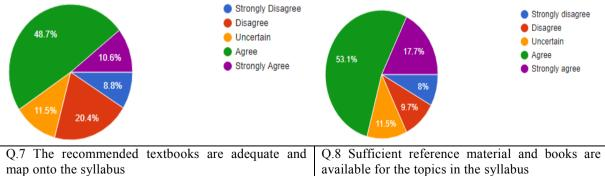
97%

Q.2 The allocation of the credits to the course is appropriate



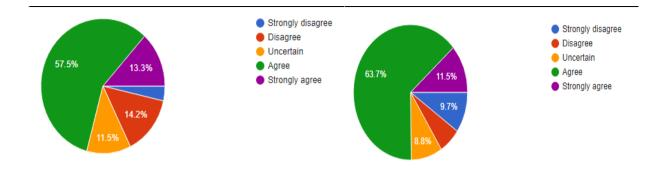
Q.3 The depth of the course content is adequate to Q.4 Syllabus is sufficient to bridge the gap have significant learning outcomes between industry/current global scenarios and academics Strongly disagree Strongly Disagree Disagree 🔵 Disagree 55.8% Uncertain 😑 Uncertain 54% 14.2% Agree Agree 7.1% Strongly agree Strongly Agree 10.6%

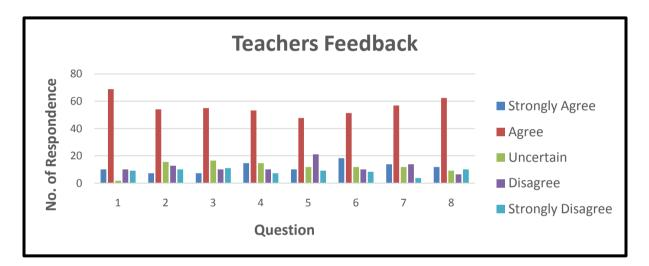












Action Taken

Faculty members are satisfied with these parameters. If some drawbacks in the given parameters we will try to improve it.





Employers Feedback Analysis Report 2020-21

The employer'sfeedback forms were collected from different sectors on several issues like general communication skills, organization skills, learning of new techniques, integration of technology for work as learnt through the curriculum. Feedback from 24 Employers was collected for their views and towards syllabus and its transactions. Total 5 parameters were used for the purpose.

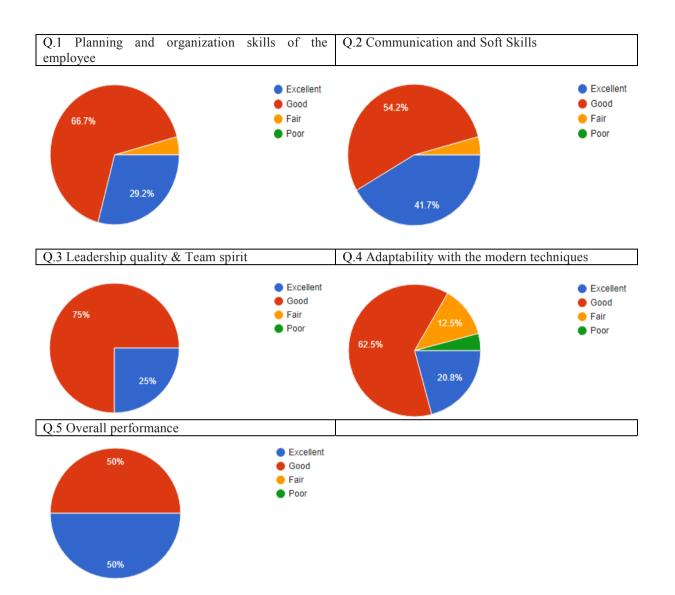
Question **Curriculum Evaluation Points Response in %** No. Excellent Good Fair Poor 1 Planning and organization skills of 29.2 66.7 4.2 0 the employee 2 Communication and Soft Skills 41.7 54.2 4.2 0 3 Leadership quality & Team spirit 25 75 0 0 Adaptability 4 with the 20.8 62.5 12.5 modern 4.2 techniques Overall performance 5 50 50 0 0

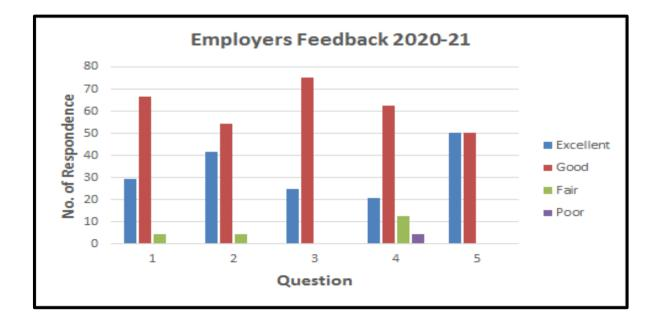
Action Taken

New bridge courses and certificate courses to be introduced, to arrange the field visits / industry visits and guest lecturers.













Parents Feedback Analysis Report 2020-21

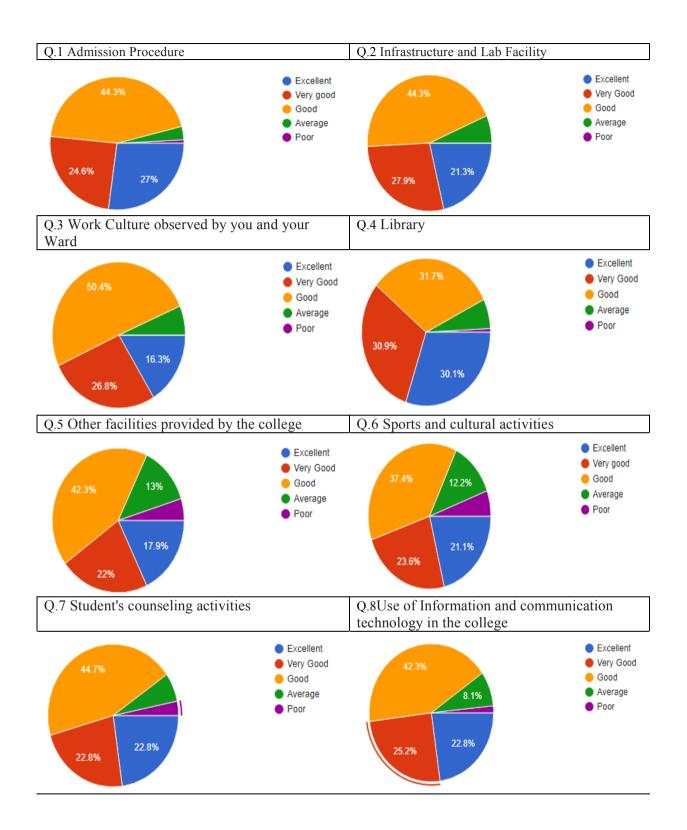


The feedback from the parents is collected to understand the student's education and activities. We have received the feedback from total 121 parents for their views towards syllabus and its transaction. Total 13 parameters were used for the purpose.

Question	Curriculum Evaluation Points	Response in %					
No.		Excellent	Very good	Good	Average	Poor	
1	Admission Procedure	27	24.6	44.3	1.8	0.9	
2	Infrastructure and Lab Facility	21.3	27.9	43.3	6.4	0.0	
3	Work Culture observed by you and your Ward	13.6	28.2	52.7	5.5	0.0	
4	Library	29.1	30	33.6	6.4	0.9	
5	Other facilities provided by the college	17.3	20.9	42.7	14.5	4.5	
6	Sports and cultural activities	19.1	24.5	37.3	13.6	6.3	
7	Student's counseling activities	21.6	20.7	46.8	7.2	3.6	
8	Use of Information and communication technology in the college	21.6	25.2	43.2	8.1	1.8	
9	Academic Discipline (i.e. timely conduct of lectures, practical's and related activities) observed by the college	20.7	29.7	40.5	4.5	4.5	
10	Improvement in soft skills, knowledge, ethics, morality, observed by you in your ward while studying in college	23.4	21.6	44.1	8.1	2.7	
11	Examination system adopted by the college	25.2	27	39.6	7.2	0.9	
12	Evaluation and Feedback mechanism	15.3	25.2	49.5	8.1	1.8	
13	Placements	15.3	20.7	41.4	17.1	5.4	





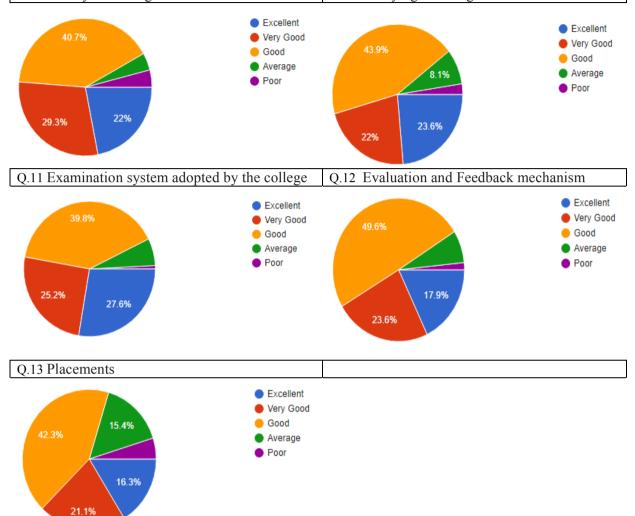


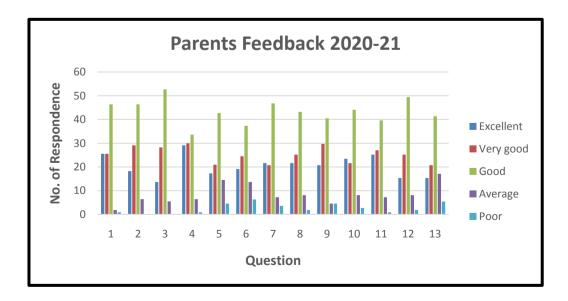




Q.9Academic Discipline (i.e. timely conduct of lectures, practical's and related activities) observed by the college

Q.10Improvement in soft skills, knowledge, ethics, morality, observed by you in your ward while studying in college









Alumni Feedback Analysis Report 2020-21



The feedback forms were collected from alumni on several issues like programmes offered by college, teachers quality, campus ambience, drinking water, NCC facility etc. Feedback was obtained from 103 alumni on 10 scale point for their views towards syllabus and its transaction.

Question	Curriculum Evaluation Points	Response in %			
No.		Excellent	Very good	Fair	Poor
1	Programmes offered by the college	46.1	52	1	1
2	Teacher quality as observed/experienced	44.1	53.9	0	2
	by you				
3	Campus ambience	26.5	43.1	2.9	2.9
4	Drinking Water Facility	27.5	58.8	13.7	0
5	Value education based programmes	32.4	57.8	2.9	6.9
	offered by the college				
6	Outreach programme conducted by college	39.6	51.5	6.9	2
7	Library facility	50	45.1	3.9	1
8	NCC facility	57.4	36.6	2	4
9	Sports & Cultural facilities &	31.7	58.4	6.9	3
	Opportunities provided by the college				
10	Alumni Meets organised by the college	31.7	58.4	6.9	3

